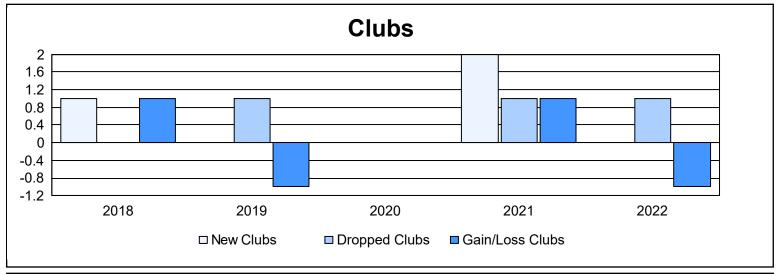
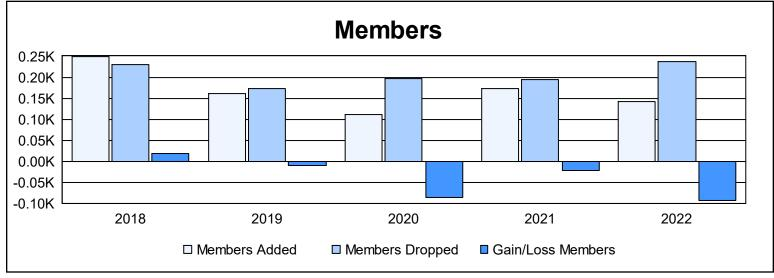
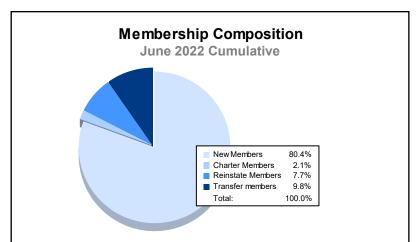
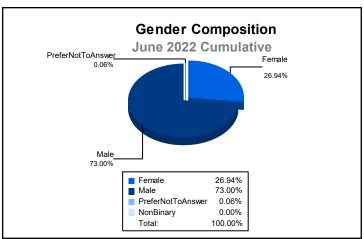
District N 1 As of June 2022 Cumulative

Year	New Clubs	Dropped Clubs	Gain/ Loss Clubs	New Members	Charter Members	Reinstate Members	Transfer Members	Total Member Added	Total Members Dropped	Gain/ Loss Members
2017-2018	1	0	1	185	25	31	7	248	230	18
2018-2019	0	1	-1	145	0	6	11	162	173	-11
2019-2020	0	0	0	95	1	4	11	111	197	-86
2020-2021	2	1	1	121	42	6	3	172	193	-21
2021-2022	0	1	-1	115	3	11	14	143	237	-94
Average	1	1	0	132	14	12	9	167	206	-39









MBR0065 Page 2 of 2 3/8/2023 9:28:09AM